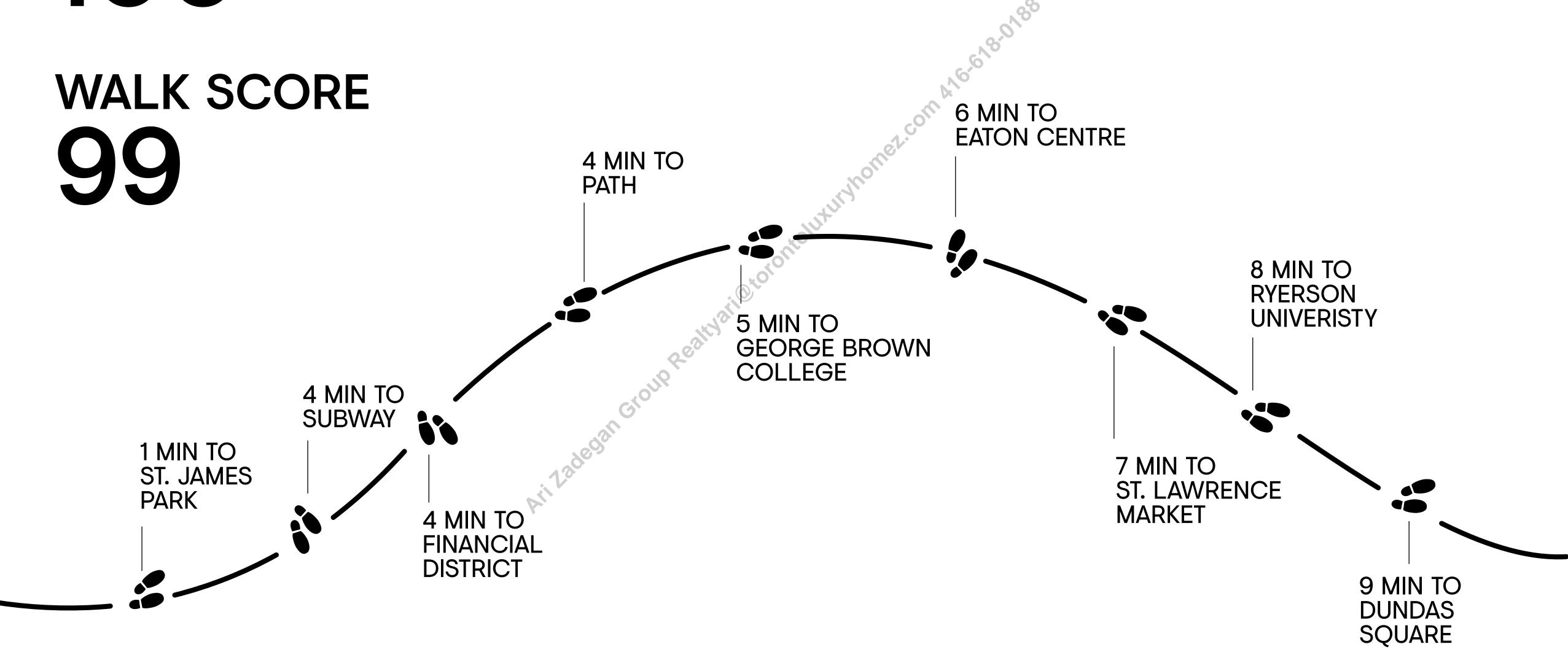


TRANSIT SCORE 100

WALK EVERYWHERE

WALK TIMES FROM THE SAINT






WALLMANARCHITECTS

Wallman Architects (WA) is a Canadian architectural office dedicated to producing exceptional design. Drawing on the experience of a practice that began in 1985, Rudy Wallman established WA in 2006. Since then, WA has developed an extensive portfolio of remarkable mixed-use, residential, hospitality, institutional and urban design projects across Canada and around the world.

Wallman offers in-depth partner involvement during design and municipal approvals and is recognized for its ability to operate within demanding bureaucratic and political environments. Working collaboratively, the team of experienced professionals ensures the successful completion of all project phases from design to construction, within the client's budget and timelines. Wallman values the long-term relationships that have developed with clients, consultants, contractors and co-workers.

Each commission enriches the lives of its occupants, is environmentally sustainable and embodies a unique design vision. Wallman embraces the complexities of architectural practice and seeks to unlock its potential to enhance the value of the built environment.



FIGUR3

Allan Guinan, Caroline Hughes and Chris Wright founded figure 3 in 1995, with a design vision and a philosophy that still grounds who the company is today. The trio instinctively understood that it was essential to be able to combine robust strategic planning with a considered creative vision to deliver superlative spaces for clients.

Today, figure 3 has grown into a 60+ strong studio filled with a mix of talents, backgrounds, and specialist skills from strategy and design researchers to industrial designers to graphic brand and textile experts who complement and amplify figure 3's core interior design expertise.

The multi-disciplinary nature of the firm was codified from day one with a client mix that included corporate workplaces and retail design and would subsequently expand to include residential development.

The firm champions an approach that seeks to understand the people it is designing for before rushing to design solutions.

THE SAINT HIGHLIGHTS

47
STOREY
BUILDING

416 SUITES

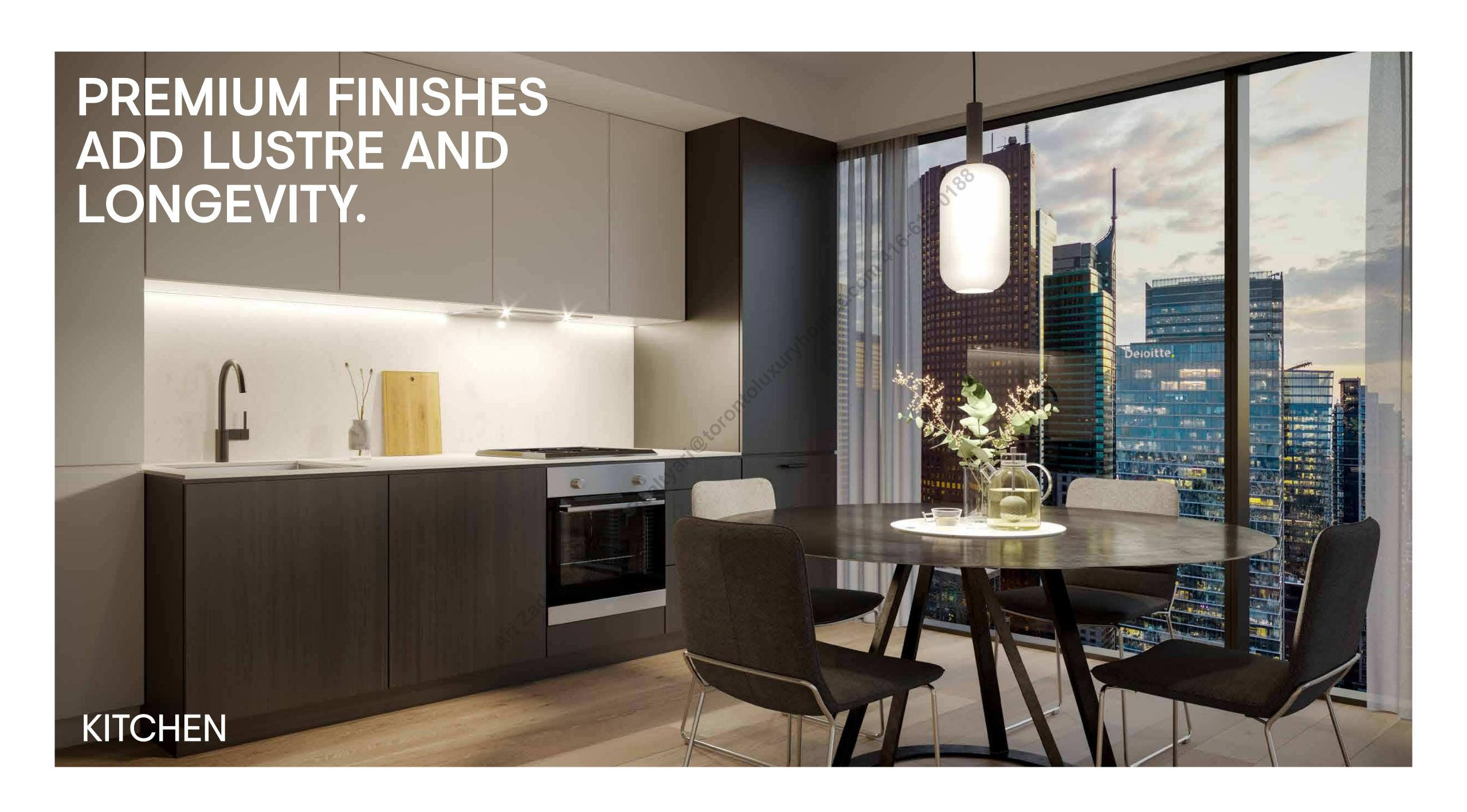
SQ. FT. 408 SQ. FT. TO 1,500 SQ. FT.

JUDO WATER FILTRATION SYSTEM


10% STUDIO 20% 1 BED 30% 3 1 BED + DEN 2 BE

30% 2 BED 10% 3 BED













THE AMENITIES

DEDICATED TO HEALTH AND WELLBEING, THE SAINT'S AMENITIES ARE GROUNDBREAKING.

Grand 2-storey lobby with 24 hour concierge and residents' lounge.

State of the art fitness, yoga, and spin studios.

Exclusive rooftop lounge featuring party and games rooms, and outdoor space.

Over 10,000 SQ. FT. of amenity space dedicated to wellness. Includes salt and meditation rooms, spa experience including infrared sauna, rain rooms, and treatment rooms.























Minto Intelligence

AT THE SAINT, EVERY DETAIL HAS BEEN CAREFULLY CONSIDERED AND DESIGNED TO STREAMLINE YOUR LIFE. MINTO INTELLIGENCE (MI) IS A FEATURE-RICH SMARTHOME PACKAGE THAT PUTS CONTROL AT YOUR FINGERTIPS. SIMPLY DOWNLOAD THE APP TO YOUR SMARTPHONE OR TABLET, AND ACCESS ALL OF THESE FEATURES:

- Phone & email concierge
- Get amenity hours
- Book & reserve amenities
- Automated parcel system notifications
- Adjust suite temperature

- Messages from concierge/ property management
- View building CCT video
- Lock & unlock your door
- Open common area doors
- Pre-register guests
- Enter garage without FOB







THANK YOU

[Ku-zu:ian]REAL ESTATE



